

Proposed West Elevation

Joinery:- All joinery is to be in off white painted timber. Style to incorporate single rebated sashes. Glazing to be in sealed double glazed units.

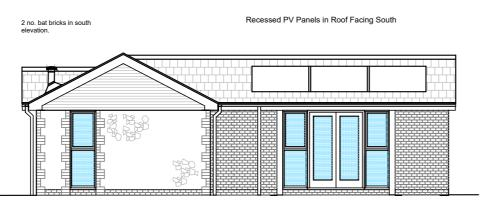
Roof:- 24 x 12 natural blue / grey slate roof covering with dark blue clay ridge on battens over roofing membrane fixed to softwood rafters.



Example Visual of Recessed PV Panels

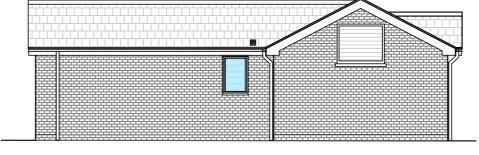


Example Bat Box



Proposed South Elevation

All guttering and down pipes to be in black cast iron style of traditional section.



Proposed North Elevation

New external insulated cavity walling using local reclaimed random limestone with Chelmer red brick quoins all laid in cement / lime mortar.



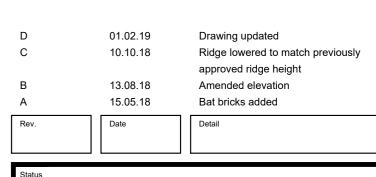
Proposed East Elevation

Infill Walling: - Spaced oak columns on stone plinths with joinery and masonry cavity panels incorporating Chelmer red herringbone facing brickwork.



Scale Bar at 1:100

This drawing and design are copyright of Andrew Wells Architectural Planning & Design Ltd.





A N D R E W () W E L L S Architectural Planning & Design

Medway City Estates Rochester, Kent. ME2 4NR Tel: 01634 786728 Mob:07535 621806 e-mail: andy@wellsdesign.co.uk

Land Rear of Barkers Cottages New Cut Road, East Farleigh

Elevations of Proposed Dwelling

Jan. 2018 dh 1:100 A2

PL / 444 / 14

